
General information about company

Scrip code	530231
NSE Symbol	
MSEI Symbol	
ISIN	INE690D01014
Name of the company	SUBHASH SILK MILLS LIMITEI
Whether company is SME	No
Class of Security	Equity Shares
Type of report	Quarterly
Quarter Ended / Half year ended/Date of Report (For Prelisting / Allotment)	30-09-2020
Date of allotment / extinguishment (in case Capital Restructuring selected) / Listing Date	
Shareholding pattern filed under	Regulation 31 (1) (b)
Whether the listed entity is Public Sector Undertaking (PSU)?	No




	Declara	ntion			
Sr. No.	Particular	Yes/No	Promoter and Promoter Group	Public shareholder	Non Promote Non Public
1	Whether the Listed Entity has issued any partly paid up shares?	Yes	Yes	Yes	No
2	Whether the Listed Entity has issued any Convertible Securities ?	No	No	No	No
3	Whether the Listed Entity has issued any Warrants ?	No	No	No	No
4	Whether the Listed Entity has any shares against which depository receipts are issued?	No	No	No	No
5	Whether the Listed Entity has any shares in locked-in?	No	No	No	No
6	Whether any shares held by promoters are pledge or otherwise encumbered?	No	No		
7	Whether company has equity shares with differential voting rights?	No	No	No	No
8	Whether the listed entity has any significant beneficial owner?	Yes			



		Tab	ole I - Su	mmary S	Statement	holding o	f specified secu	rities			
	Category	Nos. Of	No. of fully paid	No. Of Partly	No. Of shares	Total nos. shares	Shareholding as a % of total no. of	Number of Voting Rights hel class of securities (IX)		eld in each	
Category (I)	of shareholder	shareholders	up equity	paid-up equity	underlying Depository	held (VII)	shares (calculated as per SCRR,	No of Vo	No of Voting (X		Total as a
(-)	(II)	(III)	shares held (IV)	shares held (V)	Receipts (VI)	= (IV)+ (V)+ (VI)	1957) (VIII) As a % of (A+B+C2)	Class eg: X	Class eg:y	Total	% of (A+B+C)
(A)	Promoter & Promoter Group	10	3001200	43300		3044500	71.8	3044500		3044500	71.8
(B)	Public	765	659800	536200		1196000	28.2	1196000		1196000	28.2
(C)	Non Promoter- Non Public										
(C1)	Shares underlying DRs										
(C2)	Shares held by Employee Trusts										
	Total	775	3661000	579500		4240500	100	4240500		4240500	100

		Tabl	e I - Summ	ary Statemen	t holding of specified	secu	rities			
Category	Category of	No. Of Shares Underlying	No. of Shares Underlying	No. Of Shares Underlying Outstanding convertible	Shareholding , as a % assuming full conversion of convertible securities (Locl	nber of ked in es (XII)	Shar pled othe encu	XIII) equity :	equity sha
(I)	shareholder (II)	Outstanding convertible securities (X)	Outstanding Warrants (Xi)	securities and No. Of Warrants (Xi) (a)	as a percentage of diluted share capital) (XI)= (VII)+(X) As a % of (A+B+C2)	No. (a)	As a % of total Shares held (b)	No. (a)	As a % of total Shares held (b)	held in demateria form (XIV
(A)	Promoter & Promoter Group				71.8					2550900
(B)	Public				28.2					122000
(C)	Non Promoter- Non Public									
(C1)	Shares underlying DRs									
(C2)	Shares held by Employee Trusts									
	Total				100					2672900

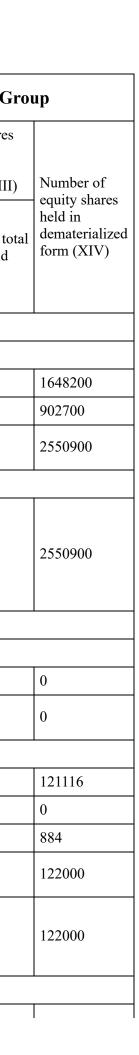


			No. of fully	No. Of Partly	No. Of	Total nos.	Shareholding as a % of total	Number of Voting Rights held each class of securities (IX)			
Sr.	Category & Name of the	Nos. Of shareholders	paid up equity	paid-up equity	shares underlying Depository	shares held (VII) =	no. of shares (calculated as per SCRR,	No of Voting (XI		V) Rights	Total as a %
	Shareholders (I)	(III)	shares held (IV)	shares held (V)	Receipts (VI)	(VI) - (IV)+ (V)+ (VI)	1957) (VIII) As a % of (A+B+C2)	Class eg: X	Class eg:y	Total	of Total Voting rights
А	Table II - Statement	t showing share	eholding pa	ttern of th	e Promoter ar	nd Promote	r Group				
(1)	Indian										
(a)	Individuals/Hindu undivided Family	8	2098500	43300		2141800	50.51	2141800		2141800	50.51
(d)	Any Other (specify)	2	902700	0		902700	21.29	902700		902700	21.29
Sub-Total (A) (1)		10	3001200	43300		3044500	71.8	3044500		3044500	71.8
(2)	Foreign			•							
Total Shareholding of Promoter and Promoter Group (A)= (A)(1)+(A) (2)		10	3001200	43300		3044500	71.8	3044500		3044500	71.8
В	Table III - Statemen	nt showing shar	eholding p	attern of tl	ne Public shar	eholder					
(1)	Institutions										
(a)	Mutual Funds	1	198500	0		198500	4.68	198500		198500	4.68
Sub-Total (B) (1)		1	198500	0		198500	4.68	198500		198500	4.68
(3)	Non-institutions										
(a(i))	Individuals - i.Individual shareholders holding nominal share capital up to Rs. 2 lakhs.	738	262616	132500		395116	9.32	395116		395116	9.32
(a(ii))	Individuals - ii. Individual shareholders holding nominal share capital in excess of Rs. 2 lakhs.	8	7100	331300		338400	7.98	338400		338400	7.98
(e)	Any Other	18	191584	72400		263984	6.23	263984		263984	6.23

SSML-Q2-SHP-FY 2020-21.html

	(specify)									
Sub-Total (B) (3)		764	461300	536200		997500	23.52	997500	997500	23.52
Total Public Shareholding (B)=(B)(1)+ (B)(2)+(B)(3)		765	659800	536200		1196000	28.2	1196000	1196000	28.2
С	Table IV - Statemer	t showing shar	eholding p	attern of th	ne Non Promo	oter- Non P	ublic shareholder	•		
Total (A+B+C2)		775	3661000	579500		4240500	100	4240500	4240500	100
Total (A+B+C)		775	3661000	579500		4240500	100	4240500	4240500	100

	No. Of Shares	No. of Shares	No. Of Shares Underlying Outstanding	Shareholding , as a % assuming full conversion of	Loc	nber of ked in es (XII)	pled othe	nber of Shares ged or rwise umbered (XIII)	Nu
Sr.	Underlying Outstanding convertible securities (X)	Underlying Outstanding Warrants (Xi)	convertible securities and No. Of Warrants (Xi) (a)	convertible securities (as a percentage of diluted share capital) (XI)= (VII)+(X) As a % of (A+B+C2)	No. (a)	As a % of total Shares held (b)	No. (a)	As a % of total Shares held (b)	equ hel der for
A	Table II - Stat	tement showin	g shareholding pa	attern of the Promoter and	Prom	noter Gro	up		
(1)	Indian								
(a)				50.51					164
(d)				21.29					902
Sub-Total (A) (1)				71.8					255
(2)	Foreign		·						
Total Shareholding of Promoter and Promoter Group $(A)=$ (A)(1)+(A)(2)				71.8					255
В	Table III - Sta	atement showing	ng shareholding p	battern of the Public share	holder	•			.1
(1)	Institutions								
(a)				4.68					0
Sub-Total (B) (1)				4.68					0
(3)	Non-institutio	ons	·						
(a(i))				9.32					121
(a(ii))				7.98					0
(e)				6.23					884
Sub-Total (B) (3)				23.52					122
Total Public Shareholding (B)=(B)(1)+ (B)(2)+(B)(3)				28.2					122
С	T 11 D <i>C</i>	1 ·		Dattern of the Non Promot		- 	1		<u> </u>



SSML-Q2-SHP-FY 2020-21.html

Total (A+B+C2)		100				2672900
Total (A+B+C)		100				2672900
Disclosure of no	otes in case of promoter holid	ling in dematerialsed form is less than 100) perce	entage	Textual Information(1)	



	Text Block
Textual Information()	Shares cannot be converted into demat form due to death of any promoter(s)



			duals/Hindu u				
Searial No.	1	2	3	4	5	6	7
Name of the Shareholders (I)	SUBHASH MEHRA	NAMEETA MEHRA	DHIRAJ SUBHASH MEHRA	SHRI VED PRAKASH MEHRA (HUF)	SUMEET SUBHASH MEHRA	SHRI SUBHASH V. MEHRA (HUF)	POOJA MEHRA
PAN (II)	AGNPM8283E	AAOPM1417D	AGAPM7460J	ZZZZZ99992	AGJPM7660D	AAHHS9974C	AAHPM5
No. of fully paid up equity shares held (IV)	633500	477000	280500	264400	235900	164500	21400
No. Of Partly paid- up equity shares held (V)	0	0	0	0	0	0	43300
No. Of shares underlying Depository Receipts (VI)							
Total nos. shares held (VII) = (IV)+ (V)+ (VI)	633500	477000	280500	264400	235900	164500	64700
Shareholding as a % of total no. of shares (calculated as per SCRR, 1957) (VIII) As a % of (A+B+C2)	14.94	11.25	6.61	6.24	5.56	3.88	1.53
Number of Voting	Rights held in eac	h class of securiti	es (IX)	I	1	I	
Class eg:X	633500	477000	280500	264400	235900	164500	64700
Class eg:y							
Total	633500	477000	280500	264400	235900	164500	64700
Total as a % of Total Voting rights	14.94	11.25	6.61	6.24	5.56	3.88	1.53
No. Of Shares Underlying Outstanding convertible securities (X)							
No. of Shares Underlying Outstanding Warrants (Xi)							
No. Of Shares Underlying Outstanding							



			SSML-Q	2-SHP-FY 2020-21.0	tmi		
convertible securities and No. Of Warrants (Xi) (a)							
Shareholding , as a % assuming full conversion of convertible securities (as a percentage of diluted share capital) (XI)= (VII)+(Xi)(a) As a % of (A+B+C2)	14.94	11.25	6.61	6.24	5.56	3.88	1.53
Number of Locked	in shares (XII)						
No. (a)							
As a % of total Shares held (b)							
Number of Shares	pledged or otherw	vise encumbered (2	XIII)				
No. (a)							
As a % of total Shares held (b)							
Number of equity shares held in dematerialized form (XIV)	633500	477000	280500	0	235900	0	0
Reason for not pro-	viding PAN						
Reason for not providing PAN				Textual Information(1)			
Shareholder type	Promoter	Promoter	Promoter	Promoter	Promoter	Promoter	Promoter Group



	Individuals/	Hindu undivided Family
Searial No.	8	
Name of the Shareholders (I)	SUPERNA MEHRA	Click here to go back
PAN (II)	AGEPP3695G	Total
No. of fully paid up equity shares held (IV)	21300	2098500
No. Of Partly paid- up equity shares held (V)	0	43300
No. Of shares underlying Depository Receipts (VI)		
Total nos. shares held (VII) = (IV)+ (V)+ (VI)	21300	2141800
Shareholding as a % of total no. of shares (calculated as per SCRR, 1957) (VIII) As a % of (A+B+C2)	0.5	50.51
Number of Voting	Rights held in each class of securities (IX)	
Class eg:X	21300	2141800
Class eg:y		
Total	21300	2141800
Total as a % of Total Voting rights	0.5	50.51
No. Of Shares Underlying Outstanding convertible securities (X)		
No. of Shares Underlying Outstanding Warrants (Xi)		
No. Of Shares Underlying Outstanding convertible securities and No. Of Warrants (Xi) (a)		



1	1	i de la constante d
Shareholding , as a % assuming full conversion of convertible securities (as a percentage of diluted share capital) (XI)= (VII)+(Xi)(a) As a % of (A+B+C2)	0.5	50.51
Number of Locked	l in shares (XII)	
No. (a)		
As a % of total Shares held (b)		
Number of Shares	pledged or otherwise encumbered (XIII)	
No. (a)		
As a % of total Shares held (b)		
Number of equity shares held in dematerialized form (XIV)	21300	1648200
Reason for not pro	viding PAN	
Reason for not providing PAN		
Shareholder type	Promoter Group	



	Text Block
Textual Information(1)	PAN not available



Any Other (specify)					
Searial No.	1	2			
Category	Bodies Corporate	Bodies Corporate	Click here to go back		
Name of the Shareholders (I)	EXCELLENT HOLDINGS PRIVATE LIMITED	TARANGA HOLDINGS PRIVATE LIMITED			
PAN (II)	AAACE7812P	AABCT2501R	Total		
No. of the Shareholders (I)	1	1	2		
No. of fully paid up equity shares held (IV)	490900	411800	902700		
No. Of Partly paid- up equity shares held (V)	0	0	0		
No. Of shares underlying Depository Receipts (VI)					
Total nos. shares held (VII) = (IV)+ (V)+ (VI)	490900	411800	902700		
Shareholding as a % of total no. of shares (calculated as per SCRR, 1957) (VIII) As a % of (A+B+C2)	11.58	9.71	21.29		
Number of Voting	Rights held in each class of securities (IX)				
Class eg: X	490900	411800	902700		
Class eg:y					
Total	490900	411800	902700		
Total as a % of Total Voting rights	11.58	9.71	21.29		
No. Of Shares Underlying Outstanding convertible securities (X)					
No. of Shares Underlying Outstanding Warrants (Xi)					




No. Of Shares Underlying Outstanding convertible securities and No. Of Warrants (Xi) (a)			
Shareholding , as a % assuming full conversion of convertible securities (as a percentage of diluted share capital) (XI)= (VII)+(X) As a % of (A+B+C2)	11.58	9.71	21.29
Number of Locked	in shares (XII)		
No. (a)			
As a % of total Shares held (b)			
Number of Shares	pledged or otherwise encumbered (XIII)		
No. (a)			
As a % of total Shares held (b)			
Number of equity shares held in dematerialized form (XIV)	490900	411800	902700
Reason for not pro	viding PAN		
Reason for not providing PAN			
Shareholder type	Promoter Group	Promoter Group	



	Mutual Funds	
Searial No.	1	
Name of the Shareholders (I)	BANK OF INDIA A/C BOI MUTUAL	Click here to go back
PAN (II)	ZZZZ9999Z	Total
No. of fully paid up equity shares held (IV)	198500	198500
No. Of Partly paid- up equity shares held (V)	0	0
No. Of shares underlying Depository Receipts (VI)		
Total nos. shares held (VII) = (IV)+ (V)+ (VI)	198500	198500
Shareholding as a % of total no. of shares (calculated as per SCRR, 1957) (VIII) As a % of (A+B+C2)	4.68	4.68
Number of Voting	Rights held in each class of securities (IX)	
Class eg: X	198500	198500
Class eg:y		
Total	198500	198500
Total as a % of Total Voting rights	4.68	4.68
No. Of Shares Underlying Outstanding convertible securities (X)		
No. of Shares Underlying Outstanding Warrants (Xi)		
No. Of Shares Underlying Outstanding convertible securities and No. Of Warrants (Xi) (a)		



1		1
Shareholding , as a % assuming full conversion of convertible securities (as a percentage of diluted share capital) (XI)= (VII)+(X) As a % of (A+B+C2)	4.68	4.68
Number of Locked	in shares (XII)	
No. (a)		
As a % of total Shares held (b)		
Number of equity shares held in dematerialized form (XIV)	0	0
Reason for not pro	viding PAN	·
Reason for not providing PAN	Textual Information(1)	



	Text Block
Textual Information(1)	PAN not available



Searial No.	1	2	3	4	
Name of the Shareholders (I)	VIKRAM MEHRA	SBR ENGINEERS	PORUS V THAPAR	VIJAYKUMAR AGARWAL	Click here to go back
PAN (II)	ZZZZZ99992	ZZZZZ99999Z	ZZZZZ99992	ZZZZZ99992	Total
No. of fully paid up equity shares held (IV)	7100	0	0	0	7100
No. Of Partly paid- up equity shares held (V)	65500	59500	59500	51600	236100
No. Of shares underlying Depository Receipts (VI)					
Total nos. shares held (VII) = (IV)+ (V)+ (VI)	72600	59500	59500	51600	243200
Shareholding as a % of total no. of shares (calculated as per SCRR, 1957) (VIII) As a % of (A+B+C2)	1.71	1.4	1.4	1.22	5.74
Number of Voting	Rights held in each cla	ss of securities (IX)	1	1	
Class eg: X	72600	59500	59500	51600	243200
Class eg:y					
Total	72600	59500	59500	51600	243200
Total as a % of Total Voting rights	1.71	1.4	1.4	1.22	5.74
No. Of Shares Underlying Outstanding convertible securities (X)					
No. of Shares Underlying Outstanding Warrants (Xi)					
No. Of Shares Underlying Outstanding convertible securities and No.					



SSML-Q2-SHP-FY 2020-21.html

	33ML-Q2-3HF-FY 2020-21.11011					
Of Warrants (Xi) (a)						
Shareholding , as a % assuming full conversion of convertible securities (as a percentage of diluted share capital) (XI)= (VII)+(X) As a % of (A+B+C2)	1.71	1.4	1.4	1.22	5.74	
Number of Locked	l in shares (XII)					
No. (a)						
As a % of total Shares held (b)						
Number of equity shares held in dematerialized form (XIV)	0	0	0	0	0	
Reason for not pro	Reason for not providing PAN					
Reason for not providing PAN	Textual Information(1)	Textual Information(2)	Textual Information(3)	Textual Information(4)		



	Text Block				
Textual Information(1)	PAN not available				
Textual Information(2)	PAN not available				
Textual Information(3)	PAN not available				
Textual Information(4)	PAN not available				

		Any Other (specify)		
Searial No.	1	2	3	
Category	Bodies Corporate	Bodies Corporate	HUF	
Category / More than 1 percentage	Category	More than 1 percentage of shareholding	Category	
Name of the Shareholders (I)		SUBHASH FABRICS PRIVATE LIMITED		Click here to go bac
PAN (II)		AAACS8011N		Total
No. of the Shareholders (I)	15	1	3	18
No. of fully paid up equity shares held (IV)	191103	138000	481	191584
No. Of Partly paid- up equity shares held (V)	72400	0	0	72400
No. Of shares underlying Depository Receipts (VI)				
Total nos. shares held (VII) = (IV)+ (V)+ (VI)	263503	138000	481	263984
Shareholding as a % of total no. of shares (calculated as per SCRR, 1957) (VIII) As a % of (A+B+C2)	6.21	3.25	0.01	6.22
Number of Voting	Rights held in each cla	ass of securities (IX)		
Class eg: X	263503	138000	481	263984
Class eg:y				
Total	263503	138000	481	263984
Total as a % of Total Voting rights	6.21	3.25	0.01	6.22
No. Of Shares Underlying Outstanding convertible securities (X)				
No. of Shares Underlying				



Outstanding Warrants (Xi)						
No. Of Shares Underlying Outstanding convertible securities and No. Of Warrants (Xi) (a)						
Shareholding , as a % assuming full conversion of convertible securities (as a percentage of diluted share capital) (XI)= (VII)+(X) As a % of (A+B+C2)	6.21	3.25	0.01	6.22		
Number of Locked	in shares (XII)					
No. (a)						
As a % of total Shares held (b)						
Number of equity shares held in dematerialized form (XIV)	403	0	481	884		
Reason for not pro-	Reason for not providing PAN					
Reason for not providing PAN						



	significant beneficial owners															
Sr. No.	Details of the SBO										Details of holding/ exercise of right of the SBO in the reporting company, whether direct or indirect*:					
			Passport		Nationality			Passport		N						creation / acquisition
	Name	PAN	No. in case of a foreign national	Nationality	Nationality (Applicable in case of Any other is selected)	Name	PAN	No. in case of a foreign national	Nationality	Nationality (Applicable in case of Any other is selected)	Shares	Voting rights	Rights on distributable dividend or any other distribution	Exercise of control	Exercise of significant influence	of significant beneficial interest
1	NAMEETA MEHRA	AAOPM1417D		India		EXCELLENT HOLDINGS PRIVATE LIMITED	AAACE7812P		India		22.83	22.83		No	No	22-02-2013
2	NAMEETA MEHRA	AAOPM1417D		India		Taranga Holdings Private Limited	AABCT2501R		India		20.96	20.96		No	No	03-05-1993
	Total: 43.79												0			